
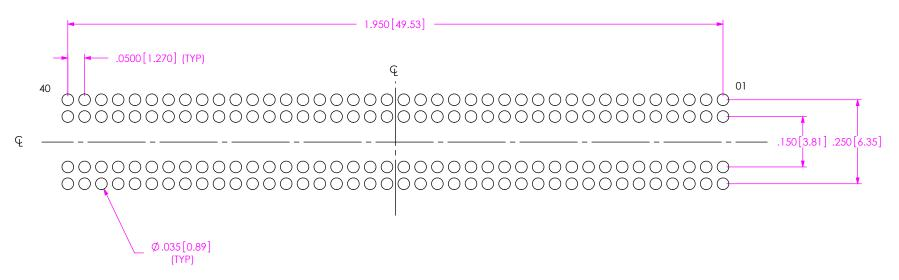


RECOMMENDED PCB LAYOUT FOR ASP-134604-01 ALL DIMENSIONS ARE SYMMETRIC ABOUT THE CENTERLINE.



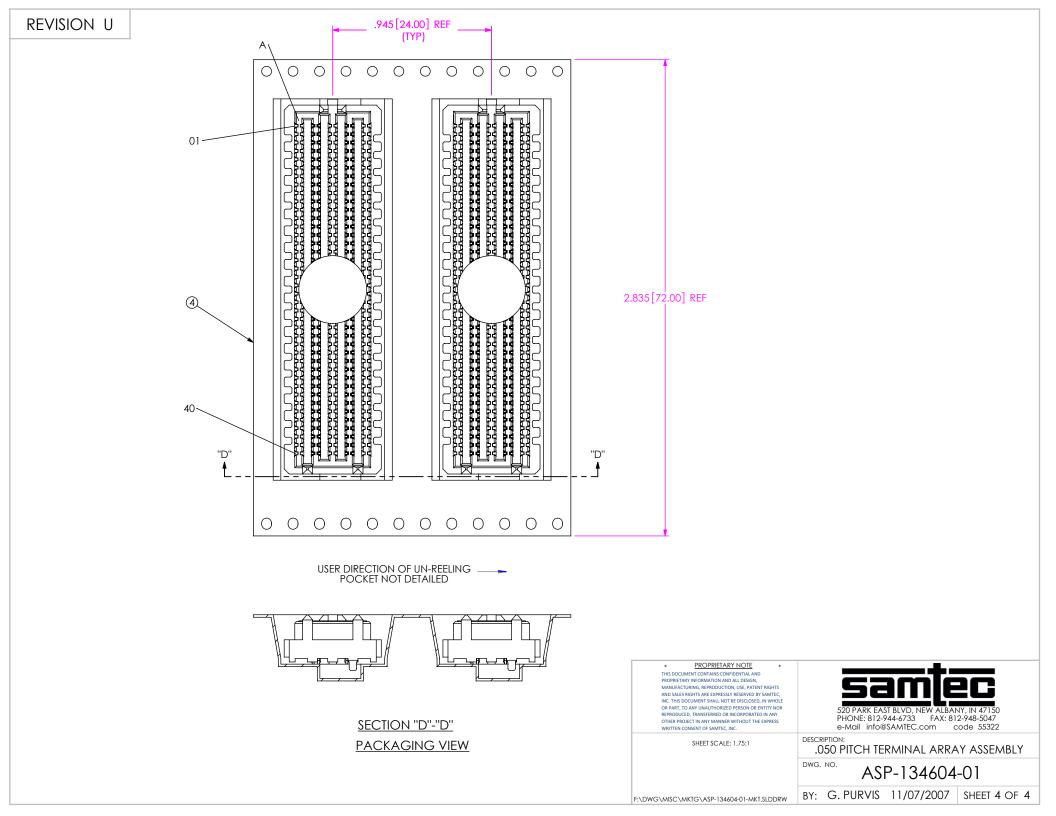
REVISION U

NOTES: STENCIL TO BE .0060 [0.152] THICK.



RECOMMENDED STENCIL LAYOUT FOR ASP-134604-01 ALL DIMENSIONS ARE SYMMETRIC ABOUT THE CENTERLINE.

PROPRIETARY NOTE THIS DOCUMENT CONTAINS CONFIDENTIAL AND PROPRIETARY INFORMATION AND ALL DESIGN MANUFACTURING, REPRODUCTION, USE, PATENT RIGHTS AND SALES RIGHTS ARE EXPRESSLY RESERVED BY SAMTEC OR PART, TO ANY UNAUTHORIZED PERSON OR ENTITY NOR 520 PARK EAST BLVD, NEW ALBANY, IN 47150 REPRODUCED, TRANSFERRED OR INCORPORATED IN ANY PHONE: 812-944-6733 FAX: 812-948-5047 OTHER PROJECT IN ANY MANNER WITHOUT THE EXPRESS WRITTEN CONSENT OF SAMTEC, INC. e-Mail info@SAMTEC.com code 55322 SHEET SCALE: 3.5:1 .050 PITCH TERMINAL ARRAY ASSEMBLY ASP-134604-01 BY: G. PURVIS 11/07/2007 | SHEET 3 OF 4 F:\DWG\MISC\MKTG\ASP-134604-01-MKT.SLDDRW



Mouser Electronics

Authorized Distributor

Click to View Pricing, Inventory, Delivery & Lifecycle Information:

Samtec:

ASP-134604-01